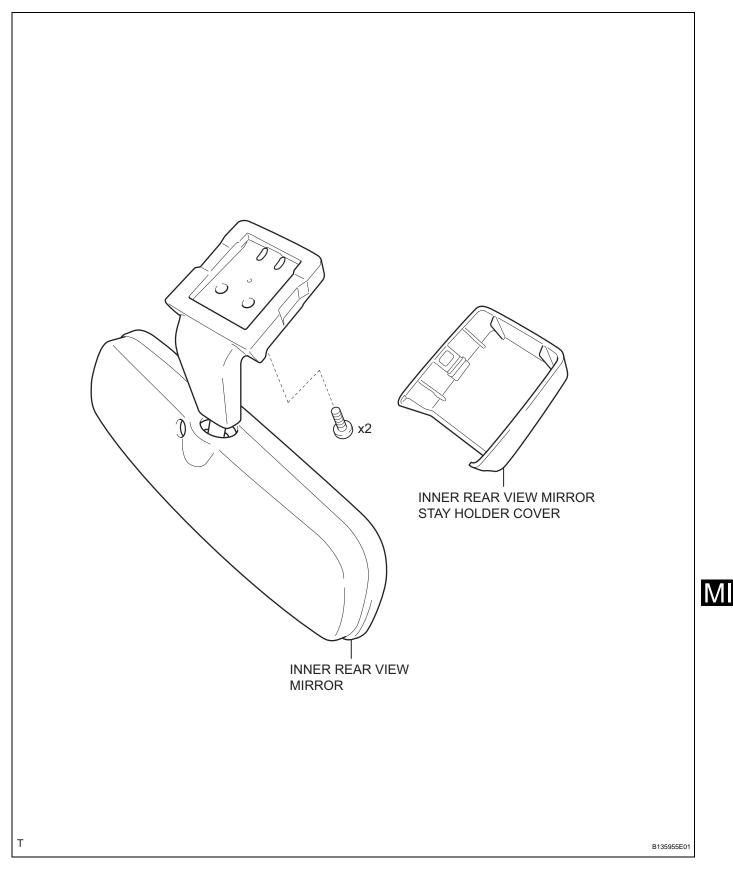
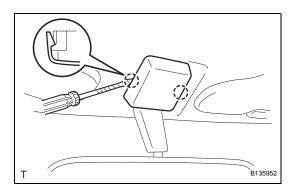
## **INNER REAR VIEW MIRROR**

### COMPONENTS

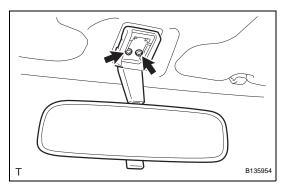




# REMOVAL

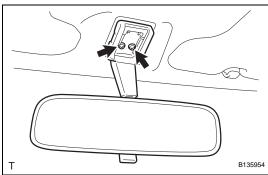
#### 1. REMOVE INNER REAR VIEW MIRROR STAY HOLDER COVER

 (a) Using a screwdriver with its tip wrapped in protective tape, disengage the 2 claws and remove the inner rear view mirror stay holder cover.



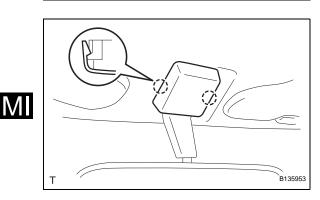
#### 2. REMOVE INNER REAR VIEW MIRROR

(a) Remove the 2 screws and remove the inner rear view mirror.



### INSTALLATION

- 1. INSTALL INNER REAR VIEW MIRROR
  - (a) Install the inner rear view mirror with the 2 screws.



#### 2. INSTALL INNER REAR VIEW MIRROR STAY HOLDER COVER

(a) Engage the 2 claws and install the inner rear view mirror stay holder cover.